Connect The Alphabet

Name: _____

Draw a line between each letter and the picture that starts with the sound of that letter.

t

S

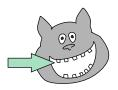
Q

m









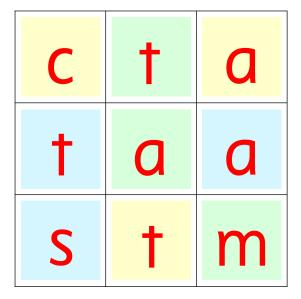


Alphabet Cut and Paste

Cut out the letters. (If you have safety scissors, it's good practice for a child to cut paper.)

Then have your child paste or tape the letters into the boxes (below) to form three words.

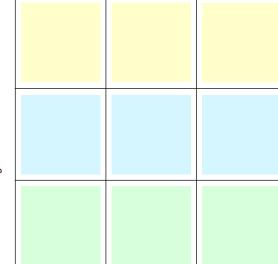
Name:









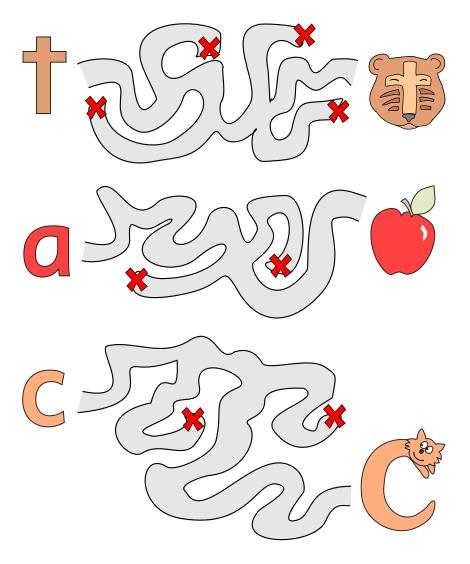




Maze	#1
------	----

Name: _____

Trace the paths from the letters to the pictures.



Writing Page

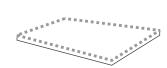
Trace the words and the picture outlines.

Name: _____











Help the cat find his new friend.

